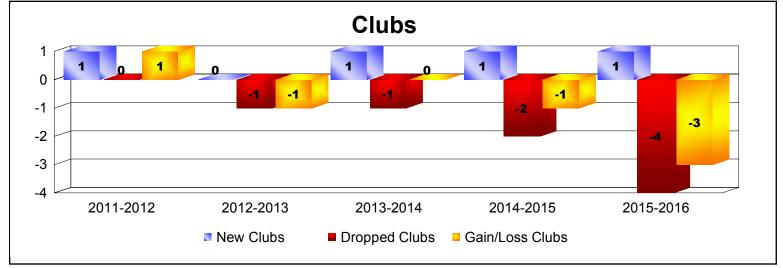
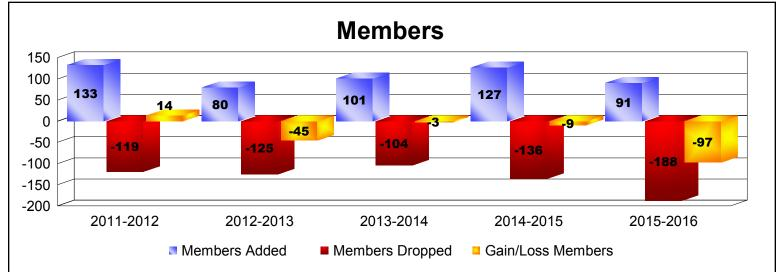
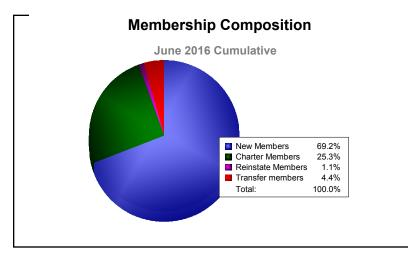
District 107 F

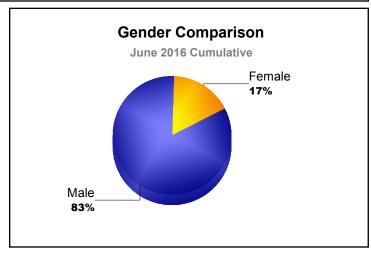
As of June 2016 Cumulative

Year	New Clubs	Dropped Clubs	Gain/ Loss Clubs	New Members	Charter Members	Reinstate Members	Transfer Members	Total Member Added	Total Members Dropped	Gain/ Loss Members
2011-2012	1	0	1	94	21	2	16	133	-119	14
2012-2013	0	-1	-1	76	0	2	2	80	-125	-45
2013-2014	1	-1	0	77	21	0	3	101	-104	-3
2014-2015	1	-2	-1	99	20	1	7	127	-136	-9
2015-2016	1	-4	-3	63	23	1	4	91	-188	-97
Average	1	-2	-1	82	17	1	6	106	-134	-28









MBR0065 Page 1 of 1 9/15/2016 10:42:29AM